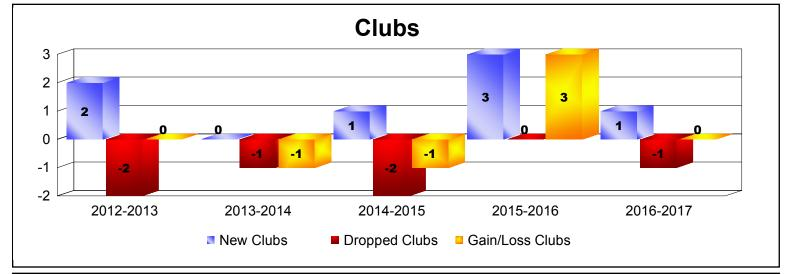
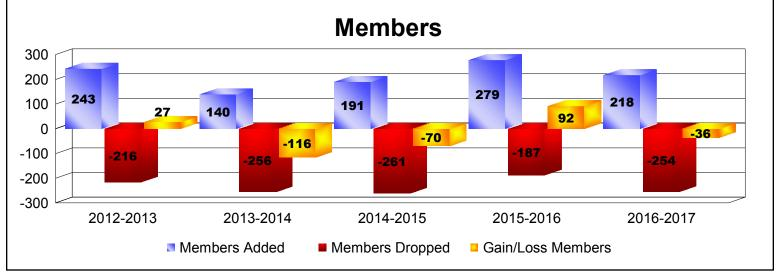
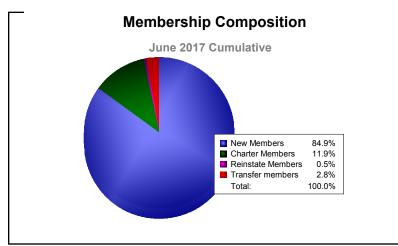
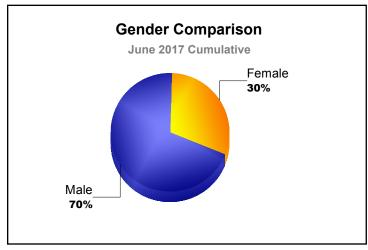
District 2 A1 As of June 2017 Cumulative

| Year | New Clubs | Dropped Clubs | Gain/ Loss Clubs | New Members | Charter Members | Reinstate Members | Transfer Members | Total Member Added | Total Members Dropped | Gain/ Loss Members |
|-----------|--------------|------------------|------------------------|----------------|--------------------|----------------------|---------------------|--------------------------|-----------------------------|--------------------------|
| 2012-2013 | 2 | -2 | 0 | 139 | 66 | 8 | 30 | 243 | -216 | 27 |
| 2013-2014 | 0 | -1 | -1 | 119 | 7 | 6 | 8 | 140 | -256 | -116 |
| 2014-2015 | 1 | -2 | -1 | 123 | 37 | 20 | 11 | 191 | -261 | -70 |
| 2015-2016 | 3 | 0 | 3 | 177 | 82 | 12 | 8 | 279 | -187 | 92 |
| 2016-2017 | 1 | -1 | 0 | 185 | 26 | 1 | 6 | 218 | -254 | -36 |
| Average | 1 | -1 | 0 | 149 | 44 | 9 | 13 | 214 | -235 | -21 |









MBR0065 Page 1 of 1 7/21/2017 12:48:03PM